g/amm<sup>®</sup> fire

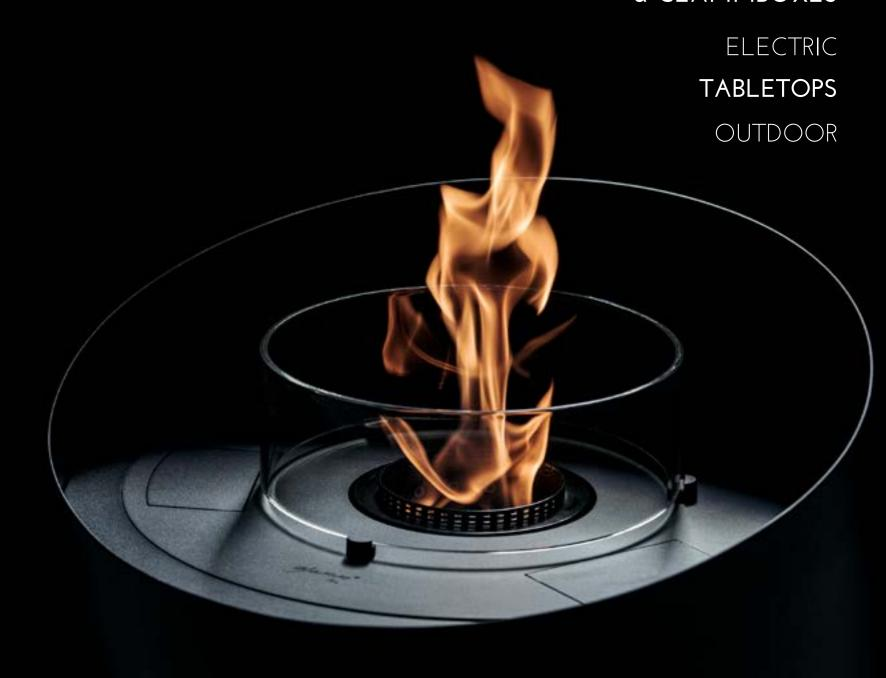
#### CONTENTS

ABOUT US

BESPOKE PROGRAMME

INDOOR

BIOETHANOL BURNERS & GLAMMBOXES









NO MAJOR CONSTRUCTION WORK











































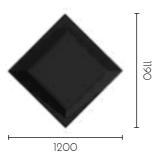
## Eudoxus



The serenity that transcends the fire line of Eudoxus
- this characterizes this double face piece whose
admiration of the fire culminates in a state of total
tranquility consummated by the flame.









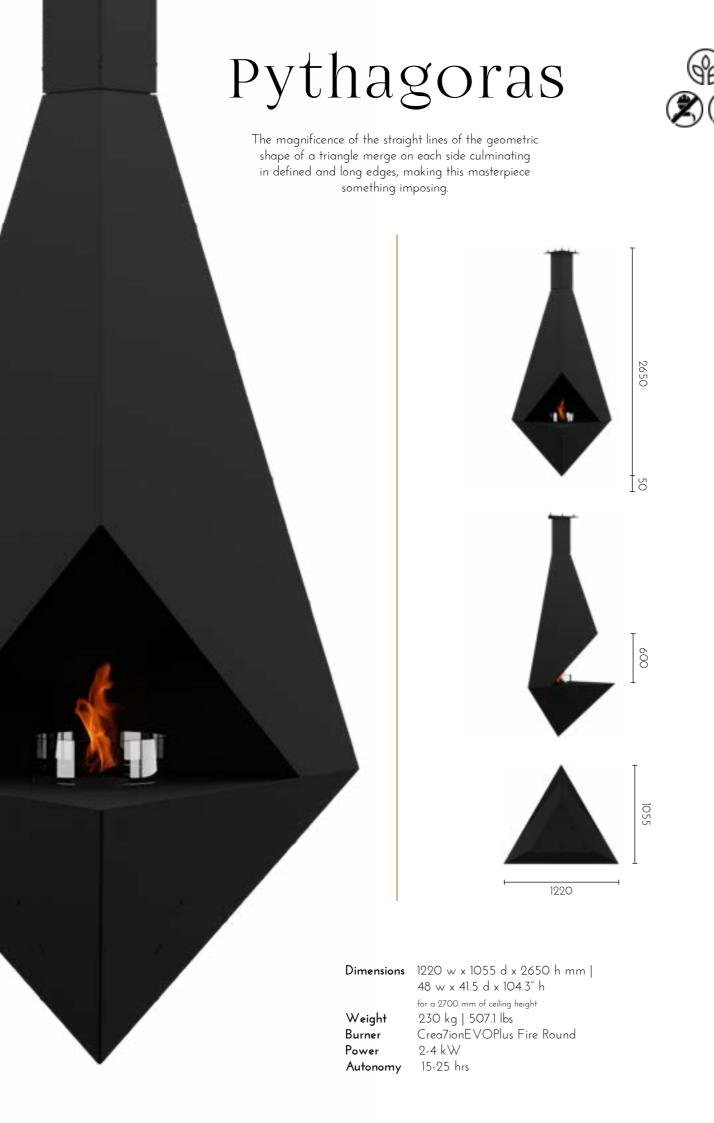
Weight 204 kg | 449.7 lbs


Burner Crea7ionEVOPlus Fire Line 400

 $\begin{array}{ll} \textbf{Power} & 2.25 \text{ kW} \\ \textbf{Autonomy} & 7\text{-10 hrs} \end{array}$ 







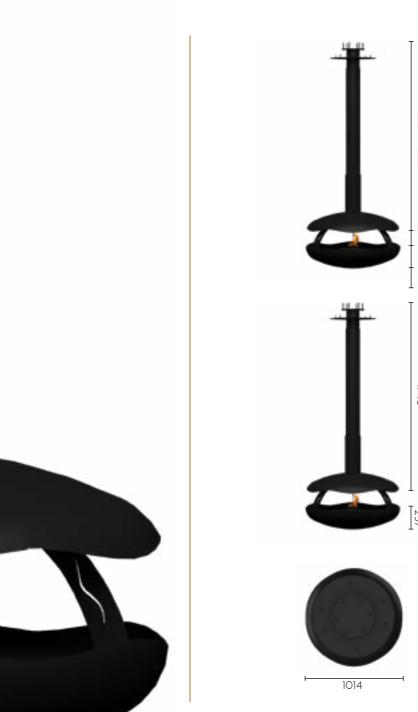




### Perola Plus



From the first look, its deep marine inspiration is observed, creatively expressed in the distinctive arguments of its design: the quality of the materials, the harmony of its lines and the flexible adjustment.



 $\textbf{Dimensions} \quad 1014 \ \varnothing \ x \ 2150-2350 \ h \ mm \ | \ 39.9 \ \varnothing \ x \ 84.6-92.5 \ " \ h$ 

**Weight** 200 kg | 441 lbs

Burner Crea7ionEVOPlus Fire Round S

 Power
 2.25-3.5 kW

 Tank
 5 L

 Autonomy
 9-14 hrs



#### Contour 13



This minimalist piece contributes to the quiet serenity of a living room. Instead of demanding attention, it complements its surroundings and helps creating a calm and relaxing







**Weight** 180 kg | 396.8 lbs

Burner Crea7ionEVOPlus Fire Round
Power 2-4 kW
Autonomy 15-25 hrs



CONTOUR 13

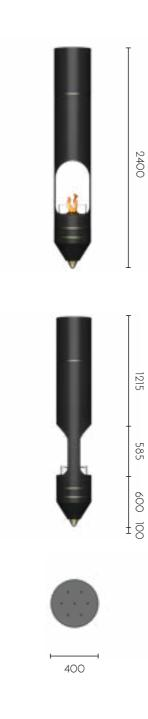




# Signature



GlammFire represents the craftsmanship of our dedicated experts and craftsmen who use their passion to create the most exquisite fireplaces made from the highest quality



**Dimensions** 400  $\varnothing$  x 2400 h mm | 15.7  $\varnothing$  x 94.5" h Weight 110 kg | 242 lbs

Crea7ionEVOPlus Fire Round Slim Burner

2.25-3.5 kW Power Tank 5 L

9-14 hrs Autonomy



## Perola



Perola is pure expression of balance and elegance.

Aesthetically and functionally, Perola has a high-end finishing and represents GlammFire's outstanding craftsmanship and approach to the concept of hanging fireplace. Your room deserves both comfort and personality.





775

 $\textbf{Dimensions} \quad 775 \ \varnothing \ x \ 2000-2200 \ h \ mm \ | \ 30.5 \ \varnothing \ x \ 78.7-86.6 " \ h$ 

Weight 85 kg | 187.4 lbs

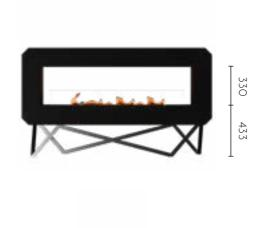
Burner | Burner | Power | 2.7 kW Autonomy | 4-6 hrs



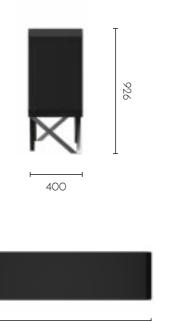
#### Urban



High-quality materials, attractive lines and customization possibilities unite this bioethanol fireplace. Make your environments more peaceful and familiar.







1615

**Dimensions** 1615 w x 400 d x 926 h mm |

63.6 w x 15.7 d x 36.5" h

**Weight** 127 kg | 280 lbs

Burner Crea7ionEVOPlus Fire Line 800

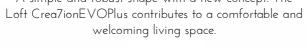
Power 4,5 kW Autonomy 6-8 hrs



## Loft



A simple and robust shape with a new concept. The









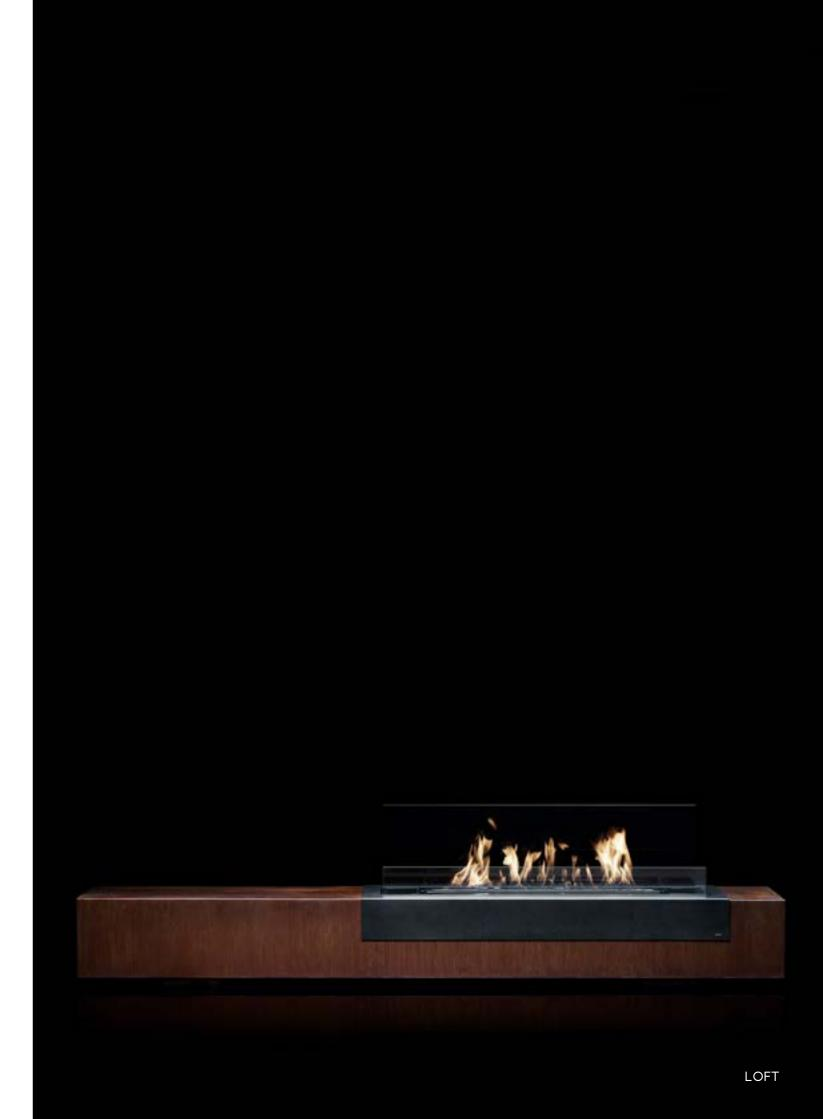
**Dimensions** 2500 w x 428 d x 618 h mm |

98.4 w x 16.9 d x 24.3" h 218 kg | 480.6 lbs

Weight

Crea7ionEVOPlus Fire Line 800 Burner

4,5 kW Power Autonomy 6-8 hrs



#### Contour



Characterized by its simplicity, clean lines and monochromatic colour palette. Contour embraces GlammFire's Crea7ionEVOPlus technology using a round automatic bioethanol burner, allowing users to appreciate what really matters: the comfort and warmth of the flames.





498



347



Dimensions 584 Ø x 498 h mm | 23 Ø x 19.6" h Weight 80 kg | 176.4 lbs

Burner Crea7ionEVOPlus Fire Round

Power 2-4 kW Autonomy 15-25 hrs





#### Archimedes



Manufactured by experienced craftsmen, Archimedes fireplace has the ability to rotate 360°. Working with Crea7ionEVOPlus automatic round burner equipped with rechargeable batteries without fixed connections and with the highest safety standards.









 $\textbf{Dimensions} \quad 980 \ \varnothing \ \ x \ 2200 \ h \ mm \mid 38.6 \ \varnothing \ x \ 86.6 \ \ h$ 

Weight 200 kg | 441 lbs

Burner Crea7ionEVOPlus Fire Round

Power 2-4 kW Autonomy 15-25 hrs





## Mileto



Combining the power of fire with GlammFire's exclusive design and craftsmanship. A fireplace with a bioethanol automatic burner, designed from the drawing of a circle, it is a versatile and adjustable piece that reveals the beauty of the integral view of the flame.










**Dimensions** 1050 Ø x 550 h mm | 41.3 Ø x 21.7" h

Weight 170 kg | 374.8 lbs

Crea7ionEVOPlus Fire Round Burner

2-4 kW Power Autonomy 15-25 hrs



## York



York is a bioethanol fireplace with its eyes set on an elegant future that does not leave the charm of the past. It creates an elegant and comfortable environment.









910



**Dimensions** 910 w x 350 d x 280 h mm |

35.8 w x 13.8 d x 11" h

Weight

36 kg | 79.4 lbs Crea7ionEVOPlus Fire Line 400 Burner

2,25 kW Power Autonomy 7-10 hrs



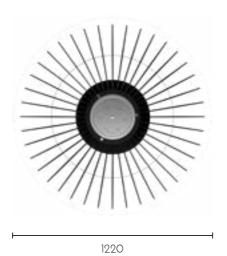
#### Cosmo 13



The star king descends to earth in this fire pit translated in multiplicity of concentric rays.







Dimensions 1220 Ø x 426 h mm | 48 Ø x 16.8" h Weight 159 kg | 350 lbs

Burner Burner I 2,7 kW Autonomy 4-6 hrs



# Cosmo EvoRound

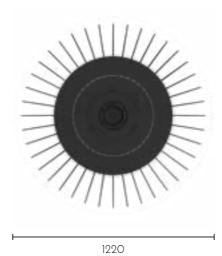


The star king descends to earth in this fire pit translated in multiplicity of concentric rays.



125 320





Dimensions 1220 Ø x 445 h mm | 48 Ø x 17.5" h Weight 209 kg | 460 lbs

Burner Crea7ionEVOPlus Fire Round S

 Power
 2.25-3.5 kW

 Tank
 5 L

 Autonomy
 9-14 hrs



# Apollo IV



The irreverence of the details highlights a unique identity.
The latest Crea7ionEVOPlus technology coupled with premium materials and bold design sets the personality of this wall-mounted bioethanol fireplace.









223

**Dimensions** 1628 w x 223 d x 870 h mm |

64.1 w x 8.8 d x 34.3" h

Floor height recommended : 800 mm | 31.5"

Weight 134 kg | 295.4 lbs

Burner Crea7ionEVOPlus Fire Line 800 |

Crea7ion Mechanical


Power 4,5 kW Autonomy 4-6 hrs



# Crystal



Crystal Crea7ionEVOPlus is a visually intriguing wall mounted model, the result of a remarkable combination of modern design and the quality of finishings.





750





293

**Dimensions** 1100 w x 293 d x 750 h mm |

43.3" w x 11.5 d x 29.5" h

Floor height recommended : 800 mm | 31.5"

87 kg | 191.8 lbs

Burner Crea7ionEVOPlus Fire Line 400 |

Crea7ion Mechanical

Power 2,25 kW Autonomy 6-8 hrs

Weight



# Apollo

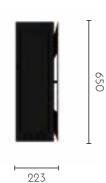


The sophistication and simplicity in indoor environments with modern and daring style.





1050







**Dimensions** 1450 w x 223 d x 650 h mm |

64.1 w x 9.6 d x 34.3" h

Floor height recommended : 800 mm | 31.5"

Weight 95 kg | 209.4 lbs

Crea7ionEVOPlus Fire Line 800 | Burner

Crea7ion Mechanical

4,5 kW Power Autonomy 4-6 hrs




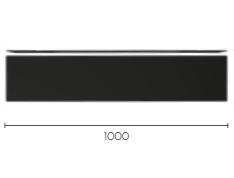
#### Mito Small



Compact and reduced. Above all, it still remains a Mito.







**Dimensions** 1000 w x 223 d x 650 h mm |

39.4 w x 8.7 d x 25.5" h

Floor height recommended: 800 mm | 31.5"

Weight 68 kg | 149 lbs

Burner Crea7ionEVOPlus Fire Line 400

Crea7ion Mechanical

Power 2,25 kW Autonomy 6-8 hrs

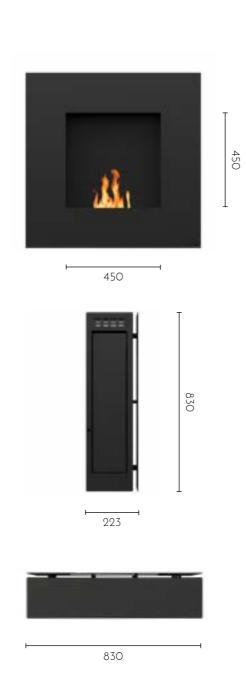


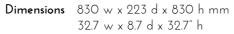
### Lotus



Simple framework in the decoration of your home.







Floor height recommended : 800 mm | 31.5" 67 kg | 167 lbs

Weight

Crea7ionEVOPlus Fire Line 250 | Burner

Crea7ion Mechanical

1,4 kW Power Autonomy 7-8 hrs




# Tango



Designed to proclaim flame's expression throught its divine dance in environments full of life.





Dimensions  $700 \le 223 \le 1100 \le 1100$ 

27.6 w x 8.8 d x 43.3" h

Floor height recommended : 800 mm | 31.5"

**Weight** 78 kg | 171 lbs

Burner Crea7ionEVOPlus Fire Line 250 |

Crea7ion Mechanical

Power 1,4 kW Autonomy 7-8 hrs

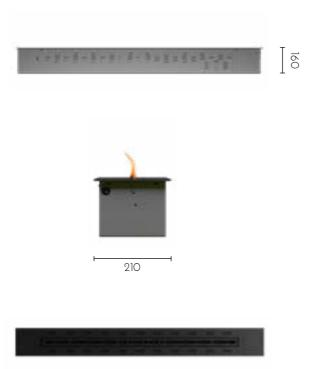


BIOETHANOL BURNERS & GLAMMBOXES

# Crea7ion EVOPlus 💮 Fire Lines


Crea7ion EVOPlus represents the fusion of technology and innovation. An automatic burner equipped with a local filling system, optimized fuel consumption and multiple safety sensors, 100 % crafted from high-quality stainless steel.





766 - 2766

Model	Dimensions (mm   inches)	Weight (kg lbs)	Power (kW)	Autonom	y (hours) max.	Tank (L)	Recommended min.area (sqm sft)
400	766 w x 210 d x 160 h 30.2 w x 8.3 d x 6.3 h	21 46.3	2	10	7	3,5	15 161.5
600	966 w x 210 d x 160 h 38 w x 8.3 d x 6.3 h	22 51.8	3.4	8,5	6	5	21 226
800	1166 w x 210 d x 160 h 45.9 w x 8.3 d x 6.3 h	29 63.9	4,5	8	6	7	29 312.2
1200	1566 w x 210 d x 160 h 61.7 w x 8.3 d x 6.3 h	42 92.9	6,75	9,5	6	10	44 473.6
1600	1966 w x 210 d x 160 h 77.4 w x 8.3 d x 6.3 h	51 121.3	9	9,5	8	15	59 635.1
2000	2366 w x 210 d x 160 h 93.2 w x 8.3 d x 6.3 h	64 141.1	15	7	6	15	96 1033.4
2400	2766 w x 210 d x 160 h 108.9 w x 8.3 d x 6.3 h	73,5 162	17	8	5,5	20	110 1184



# Crea7ion EVOPlus 💮 Fire Round

An exclusive automatic round burner. The key words of this model are: safety, autonomy and technology. Made to fit into any surface.







Dimensions 500 Ø x 200 h mm | 19.7 Ø x 7.9" h Weight 40 kg | 88.2 lbs

Burner Crea7ionEVOPlus Fire Round

 $\begin{array}{lll} \textbf{Power} & 2\text{-}4 \text{ kW} \\ \textbf{Tank} & 10 \text{ L} \\ \textbf{Autonomy} & 15\text{-}25 \text{ hrs} \end{array}$ 



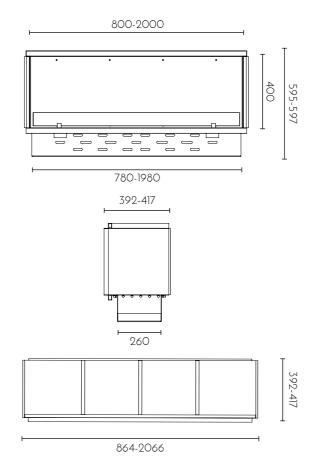


# GlammBox Crea7ionEVOPlus




Details such as their lines, resistance of structure and quality of materials stress the personality of these models, which offer endless possibilities in terms of installation and use.





Model	Dimensions (mm   inches)		Weight (kg lbs)	Tank (L)	Combustion zone	Autonom min.	y (hours) max.	Power (kW)	Recommended min.area (sqm sft)
800	Interior Exterior	800 w x 360 d x 400 h 31.5 w x 142 d x 15.7 h 864 w x 392 d x 595 h 34 w x 15.4 d x 23.4 h	59	3,5	400	10	7	2	15
800 DF	Interior Exterior	800 w x 417 d x 400 h 31.5 w x 16.4 d x 15.7 h 864 w x 417 d x 595 h 34 w x 16.4 d x 23.4 h	130						161.5
1000	Interior Exterior	1000 w x 360 d x 400 h 39.4 w x 14.2 d x 15.7 h 1064 w x 392 d x 595 h 41.9 w x 15.4 d x 23.4 h	66	5	600	8,5	6	3,4	21
1000 DF	Interior Exterior	1000 w x 417 d x 400 h 39.4 w x 16.4 d x 15.7 h 1064 w x 417 d x 595 h 41.9 w x 16.4 d x 23.4 h	145	J	000	0,5	O	J <sub>j</sub> +	226
1200	Interior Exterior	1200 w x 360 d x 400 h 47.2 w x 14.2 d x 15.7 h 1264 w x 392 d x 595 h 49.8 w x 15.4 d x 23.4 h	80	7	800	8	6	4,5	29
1200 DF	Interior Exterior	1200 w x 417 d x 400 h 47.2 w x 16.4 d x 15.7 h 1264 w x 417 d x 595 h 49.8 w x 16.4 d x 23.4 h	176	,	•	0	V	7,3	312
1600	Interior Exterior	1600 w x 360 d x 400 h 63 w x 142 d x 15.7 h 1666 w x 393 d x 597 h 65.6 w x 15.5 d x 23.5 h	120	10	1200	9,5	6	6,75	44
1600 DF	Interior Exterior	1600 w x 417 d x 400 h 63 w x 16.4 d x 15.7 h 1666 w x 417 d x 597 h 65.6 w x 16.4 d x 23.5 h	264	10	1200	7,3	0	0,73	473
2000	Interior Exterior	2000 w x 360 d x 400 h 78.7 w x 14.2 d x 15.7 h 2066 w x 393 d x 597 h 81.3 w x 15.5 d x 23.5 h	145	15	1600	0.5	0	0	59
2000 DF	Interior Exterior	2000 w x 417 d x 400 h 78.7 w x 16.4 d x 15.7 h 2066 w x 417 d x 597 h 81.3 w x 16.4 d x 23.5 h	319	15	1600	9,5	8	9	635

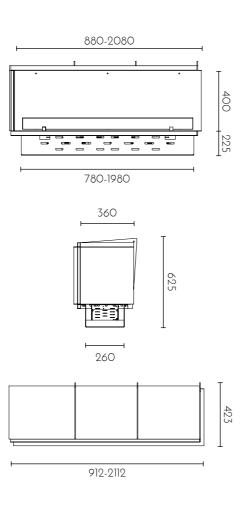


GLAMMBOX CREATION EVOPLUS

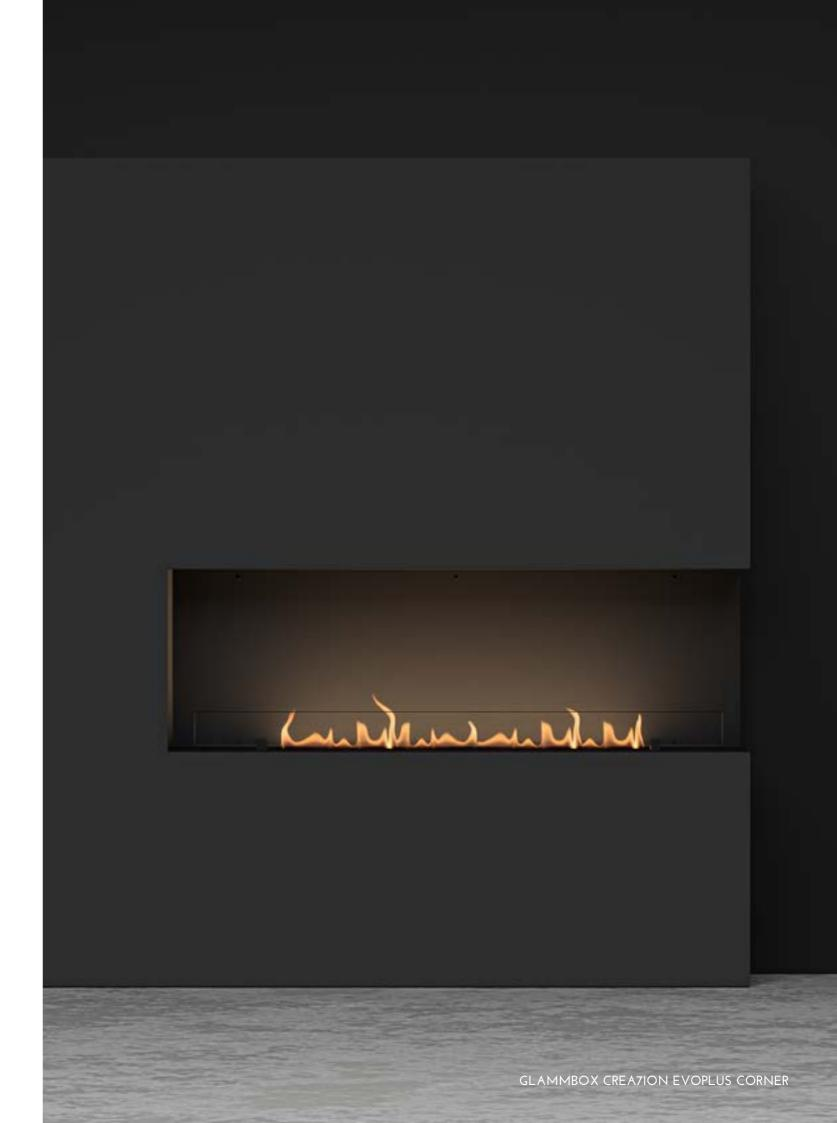
# GlammBox Crea7ion EVOPlus Corner R/L

Details such as their lines, resistance of structure and quality of materials stress the personality of these models, which offer endless possibilities in terms of installation and use.





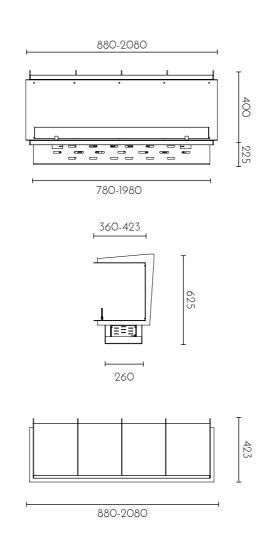
Model	Dimensions (mm   inches)		Weight (kg lbs)	Tank (L)	Combustion zone	Autonomy (hours) min. max.		Power (kW)	Recommended min.area (sqm sft)
880	Interior Exterior	880 w x 360 d x 400 h 34.6 w x 14.2 d x 15.7 h 912 w x 423 d x 625 h 35.9 w x 16.6 d x 24.6 h	59 130	3,5	400	10	7	2	15 161.5
1080	Interior Exterior	1080 w x 360 d x 400 h 42.5 w x 14.2 d x 15.7 h 1112 w x 423 d x 625 h 43.8 w x 16.6 d x 24.6 h	66 145	5	600	8,5	6	3,4	21 226
1280	Interior Exterior	1280 w x 360 d x 400 h 50.4 w x 14.2 d x 15.7 h 1312 w x 423 d x 625 h 51.6 w x 16.6 d x 24.6 h	80 176	7	800	8	6	4,5	29 312
1680	Interior Exterior	1680 w x 360 d x 400 h 66.1 w x 14.2 d x 15.7 h 1712 w x 423 d x 625 h 67.4 w x 16.6 d x 24.6 h	120 264	10	1200	9,5	6	6,75	44 473
2080	Interior Exterior	2080 w x 360 d x 400 h 81.9 w x 142 d x 15.7 h 2112 w x 423 d x 625 h 831 w x 166 d x 246 h	145 319	15	1600	9,5	8	9	59 635



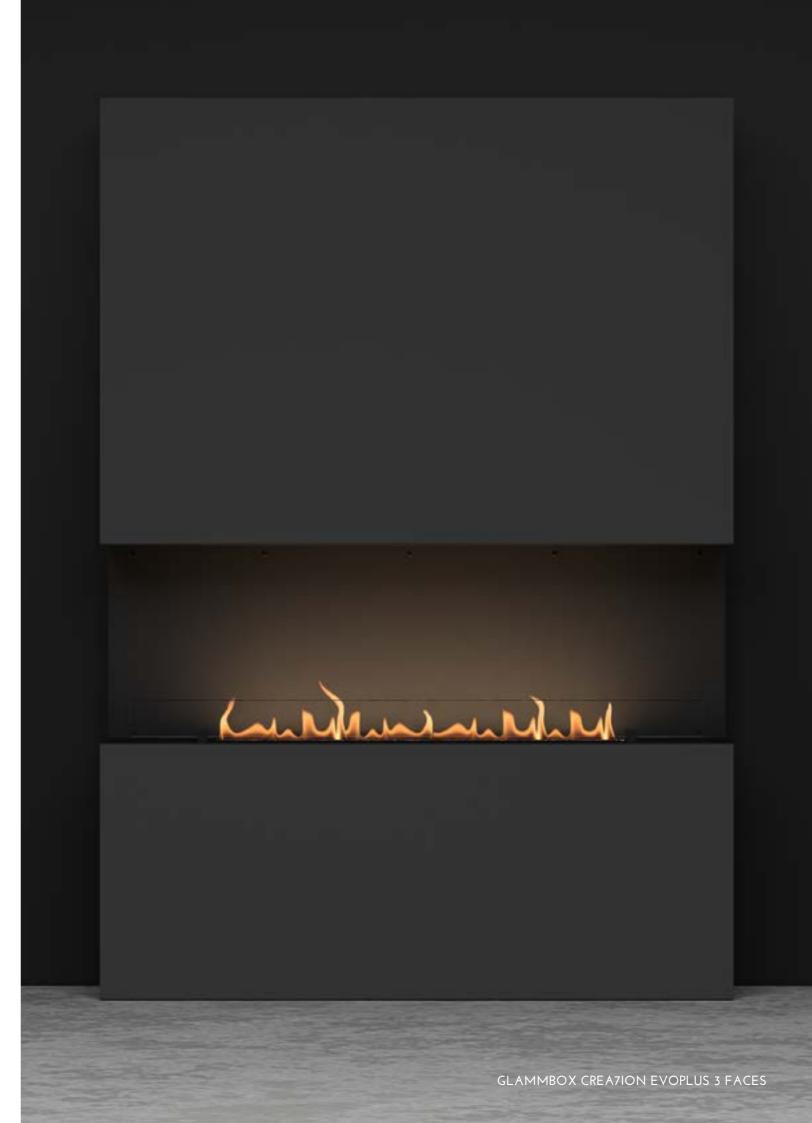
# GlammBox Crea7ion EVOPlus 3 Faces

Details such as their lines, resistance of structure and quality of materials stress the personality of these models, which offer endless possibilities in terms of installation and use.





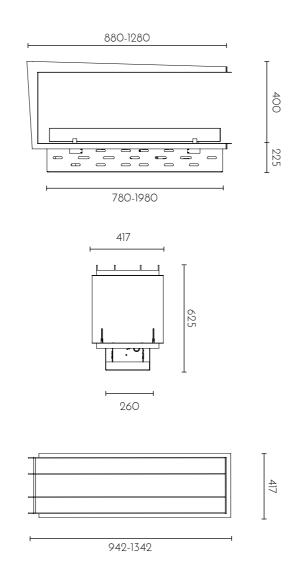
Model	Dime	ensions (mm   inches)	Weight (kg lbs)	Tank (L)	Combustion zone	Autonom min.	y (hours) max.	Power (kW)	Recommended min.area (sqm sft)
880	Interior Exterior	880 w x 360 d x 400 h 34.6 w x 14.2 d x 15.7 h 880 w x 423 d x 625 h 34.6 w x 16.6 d x 24.6 h	59 130	3,5	400	10	7	2	15 161.5
1080	Interior Exterior	1080 w x 360 d x 400 h 42.5 w x 14.2 d x 15.7 h 1080 w x 423 d x 625 h 42.5 w x 16.6 d x 24.6 h	66 145	5	600	8,5	6	3,4	21 226
1280	Interior Exterior	1280 w x 360 d x 400 h 50.4 w x 14.2 d x 15.7 h 1280 w x 423 d x 625 h 50.4 w x 16.6 d x 24.6 h	80 176	7	800	8	6	4,5	29 312
1680	Interior Exterior	1680 w x 360 d x 400 h 66.1 w x 14.2 d x 15.7 h 1680 w x 423 d x 625 h 66.1 w x 16.6 d x 24.6 h	120 264	10	1200	9,5	6	6,75	44 473
2080	Interior Exterior	2080 w x 360 d x 400 h 81.9 w x 14.2 d x 15.7 h 2080 w x 42.3 d x 62.5 h 81.9 w x 16.6 d x 24.6 h	145 319	15	1600	9,5	8	9	59 635




# GlammBox Crea7ion EVOPlus RD

Details such as their lines, resistance of structure and quality of materials stress the personality of these models, which offer endless possibilities in terms of installation and use.





Model	Dimensions (mm   inches)		Weight (kg lbs)	Tank (L)	Combustion zone	Autonomy (hours)		Power	Recommended
						min.	max.	(k₩)	min.area (sqm sft)
000	Interior	880 w x 417 d x 400 h 34.6 w x 16.4 d x 15.7 h	59	7 -	400	10	7	2	15 161.5
880	Exterior	942 w x 417 d x 625 h 37.1 w x 16.4 d x 24.6 h	130	3,5	400	10	/		
1000	Interior	1080 w x 417 d x 400 h 42.5 w x 16.4 d x 15.7 h	66	E	600	8,5	6	3,4	21
1080	Exterior	1142 w x 417 d x 625 h 45 w x 16.4 d x 24.6 h	145	2	500	0,3	Ų		226
1000	Interior	1280 w x 417 d x 400 h 50.4 w x 16.4 d x 15.7 h	80	7	800	8	6	4,5	29
1280	Exterior	1342 w x 417 d x 625 h 52.8 w x 16.4 d x 24.6 h	176	/	000	Ü			312



### Mechanical Burner



A piece that promotes a sublime touch of modernity to spaces and with great adaptability to contemporary environments.

#### Burner I







#### Burner VI







Dimensions Burner I 292  $\emptyset$  x 93 h mm | 11.5  $\emptyset$  x 3.7" h

Burner VI 292 Ø x 109 h mm | 11.5 Ø x 4.3" h

Weight

Burner I 6 kg | 13.2 lbs Burner VI 5,5 kg | 12.1 lbs


Burner 100% Stainless steel Power Burner I 3,4 kW

Burner VI 2 kW

Fuel Bioethanol

Autonomy Burner I 4-6 hours


Burner VI 4 hours



#### Mechanical Burner



Endowed with a great capacity to adapt to spaces, its modern design and the quality of the raw material used in its manufacture offer a wide range of possibilities in terms of installation and use.



Dimensions Burner II 367 w x 227 d x 86 h mm | 14.4 w x 8.9 d x 3.4" h

Burner III 487 w x 227 d x 86 h mm |

19.2 w x 8.9 d x 3.4" h

Weight **Burner II** 6,5 kg | 14 lbs

Burner III 11 kg | 24.3 lbs

100% Stainless steel Burner Burner II 3,4 kW Power

Burner III 4.5 kW Fuel Bioethanol

Burner II 6 hours Autonomy

Burner III 3-6 hours

#### Mechanical Burner




Endowed with a great capacity to adapt to spaces, its modern design and the quality of the raw material used in its manufacture offer a wide range of possibilities in terms of installation and use.

#### Burner V







**Dimensions** 950 w x 220 d x 101 h mm |

37.4 w x 8.7 d x 4" h

Weight 25 kg | 55.1 lbs 100% Stainless steel Burner

8 kW Power Fuel Bioethanol 8 hours Autonomy



#### York Electric



Easy to assemble and use. These are electrical models that can be integrated in a traditional fireplace in any type of environment. A great sensation of real fire.











658-1167



**Dimensions** 500 . 658 w x 454 d x 359 h mm | 26 w x 17.9 d x 14.1" h

> 1000 . 1167 w x 454 d x 359 h mm | 46 w x 17.9 d x 14.1" h

Weight

**500** . 44 kg | 97 lbs

1000 . 66 kg | 145.5 lbs

Burner

Kit Glamm 3D Plus 500-1000

Tank

**500** . 1,3 L

1000 . 2,6 L

Autonomy 8 hrs

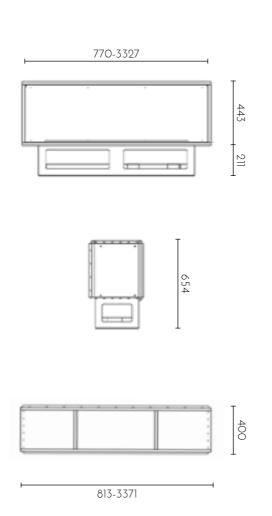


# GlammBox 3D Plus



The operation of the 3D system combines the use of one of the latest technologies: the LED. The system provides a virtual flame with an incredibly realistic expression.





Model Dimen		nensions (mm   inches)	Weight (kg)	Combustion zone	Tank (L)	Voltage	Autonomy (hours)
500	Interior	770 w x 388 d x 400 h 30.3 w x 15.3 d x 15.7 h	22	1 x Kit Glamm 3D Plus 500	1,3		
300	Exterior	813 w x 400 d x 654 h 32 w x 15.7 d x 25.7 h	48.5		-	-	
1000	Interior	1279 w x 388 d x 400 h 50.4 w x 15.3 d x 15.7 h	32	1 x Kit Glamm 3D Plus 1000	0.7		
1000	Exterior	1322 w x 400 d x 654 h 52 w x 15.7 d x 25.7 h	70.5		2,6		
1500	Interior	1794 w x 388 d x 400 h 70.6 w x 15.3 d x 15.7 h	43	1 x Kit Glamm 3D Plus 1000	3,9	220 V - 240 V 50 Hz	
1500	Exterior	1837 w x 400 d x 654 h 72.3 w x 15.7 d x 25.7 h	94.8	+ 1 x Kit Glamm 3D Plus 500	2,7		8
0000	Interior	2303 w x 388 d x 400 h 90.7 w x 15.3 d x 15.7 h	53	0 Ki Cl 70 N 1000			O
2000	Exterior	2346 w x 400 d x 654 h 92.4 w x 15.7 d x 25.7 h	116.8	2 x Kit Glamm 3D Plus 1000	5,2		
0500	Interior	2818 w x 388 d x 400 h 110.9 w x 15.3 d x 15.7 h	63	2 x Kit Glamm 3D Plus 1000	Z.F.		
2500	Exterior	2861 w x 400 d x 654 h 112.6 w x 15.7 d x 25.7 h	138.9	+ 1 x Kit Glamm 3D Plus 500	6,5		
7000	Interior	3327 w x 388 d x 400 h 131 w x 15.3 d x 15.7 h	73	7 K-LCL 7D DL 1000	7.0		
3000	Exterior	3371 w x 400 d x 654 h 132.7w x 15.7 d x 25.7 h	160.9	3 x Kit Glamm 3D Plus 1000	7,8		



## Kit Glamm 3D Plus



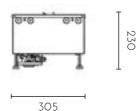
Assuming themselves as true protagonists in terms of decor, Kits Glamm 3D Plus are conspicuous by their great versatility and ability to create a pleasant interior atmosphere. Owing to the use of 3D technology they provide also an incredible sense of visual comfort and aesthetic balance.

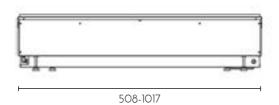












**Dimensions** 500 . 508 w x 305 d x 230 h mm |

20 w x 12 d x 9.1" h

1000 . 1017 w x 305 d x 230 h mm |

40 w x 12 d x 9.1" h

Weight 500 . 14 kg | 30.9 lbs

1000 . 26 kg | 57.3 lbs

Burner Kit Glamm 3D Plus 500-1000

Tank 500 . 1,3L

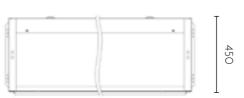
 $\begin{array}{c} \textbf{1000} \; . \; \textbf{2,6} \; \boldsymbol{L} \\ \textbf{Autonomy} & 8 \; \text{hrs} \end{array}$ 



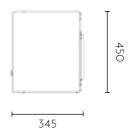
# Kit Opti-V

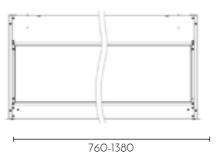


The perfect combination of technology and fire simulation. The reproduction of the flame through a LCD screen that allows you to enjoy the fire in perfect safety.









Dimensions Single . 760 w x 345 d x 450 h mm | 54.3 w x 13.6 d x 17.7" h

Double . 1380 w x 345 d x 450 h mm |

29.9 w x 13.6 d x 17.7" h

Weight Single . 25 kg | 55.1 lbs

**Double** . 50 kg | 110.2 lbs

Burner LCD Display Power Single . 35 W

Single . 35 W Double . 70 W



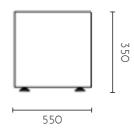
#### Gema



Completely conceived in natural stone, Gema presents itself as a model full of soul and life. Its simple approach in addition to prestige and exoticism gives the spaces a unique personality and a timeless beauty.









 Dimensions
 2350 w x 550 d x 350 h mm | 92.5 w x 13.8 d x 21.7" h

 Weight
 250 kg | 551 lbs

 Burner
 Kit Glamm 3D Plus 500

Tank 1,3 L Autonomy 8 hrs

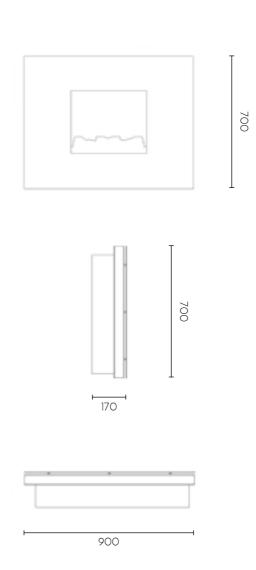


#### Senses 3D



With a strong ecological side, not only contributes to the interior decoration, but also to the heating. The realism of 3D technology combines with a variety of finishings and colours, allowing you to find the solution that best fits the type and style of your decor.





**Dimensions** 900 w x 170 d x 700 h mm |

35.4 w x 6.7 d x 27.6" h 40 kg | 88.2 lbs Weight Kit Glamm 3D Plus Burner

Tank 8 hrs Autonomy

1,1 L



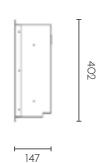
### Altia



A dynamic charm and an unexpected touch with a glow that stimulates all the senses.









Dimensions 50". Int. 1278 w x 147 d x 402 h mm | 50.3 w x 5.9 d x 15.8" h

Ext. 1306 w x 147 d x 419 h mm

51.4 w x 5.9 d x 16.5" h

**74**". **Int.** 1887 w x 147 d x 402 h mm | 74.3 w x 5.9 d x 16.5" h

**Ext.** 1941 w x 147 d x 419 h mm 76.4 w x 5.8 d x 16.5" h

Weight 50". 31 kg | 68.3 lbs

74". 45 kg | 99.2 lbs Burner LCD Display Power 1500-2500 W

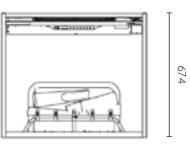


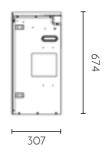
### Damis




Assuming itself as an authentic protagonist in terms of decoration, Damis stands out for its excellent versatility and ability to create a pleasant interior atmosphere.









792-944

**Dimensions** 30". 792 w x 307 d x 674 h mm | 31.2 w x 12.1 d x 26.6" h

**36**". 944 w x 307 d x 674 h mm |

37.2 w x 12.1 d x 26.6" h **30**" . 22,7 kg | 50 lbs

Weight

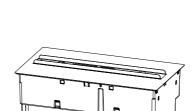
**36**" . 27,2 kg | 60 lbs Kit Glamm 3D Toro Burner 1000-2000 W Power

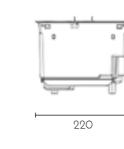


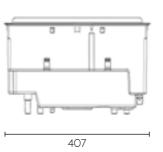
### Kit Glamm 3D S



Versatile and able to create pleasant environments. Their 3D technology provides an incredible feeling of visual comfort and aesthetic balance.









**Dimensions** 407 w x 220 d x 172 h mm

Weight

Tank Autonomy



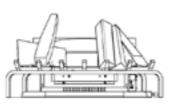



# Kit Glamm 3D Toro



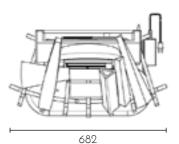
Versatile and able to create pleasant environments. Its 3D technology provides an incredible feeling of visual comfort and aesthetic balance.

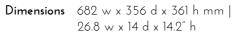






356





Weight 11 kg | 24.3 lbs Kit Glamm 3D Toro Burner

Tank 1,1 L Autonomy 8 hrs

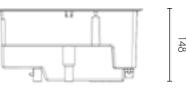


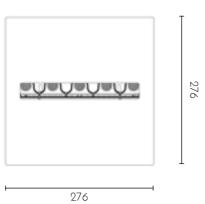
## Kit Glamm 3D 250



Versatile and able to create pleasant environments. Its 3D technology provides an incredible feeling of visual comfort and aesthetic balance.







**Dimensions** 276 w x 148 d x 276 h mm |

10.9 w x 5.8 d x 10.9" h

Weight Burner 2,8 kg | 6.2 lbs 3D Water Vapour

Tank 0,65 L Power 64 W Autonomy 4-5 hrs




# Kit Glamm 3D and 3D II




Versatile and able to create pleasant environments. Its 3D technology provides an incredible feeling of visual comfort and aesthetic balance.











Dimensions 3D. 407 w x 220 d x 182 h mm  $\mid$ 

16 w x 8.6 d x 7.2" h 3D II. 607 w x 220 d x 182 h mm |


23.9 w x 8.6 d x 7.2" h

Weight 3D. 4 kg | 8.8 lbs

**3D** II. 6 kg | 13.2 lbs

Burner 3D Water Vapour Tank 3D and 3D II. 1.1 L

Autonomy 8 hrs





#### Contour




Characterised by its simplicity, careful strokes and monochromatic colour palette. The Contour Tabletop is the connecting point between your living room and its timeless minimalism. Rather than demanding attention, it complements its surroundings and helps create a calm and relaxing atmosphere.









**Dimensions** 200 Ø x 195 h mm | 7.9 Ø x 7.7" h

Weight 3,5 kg | 7.7 lbs Fuel Bioethanol Autonomy 3 hrs



# Tuli



It is a protagonist in any place and situation and it feels great about it.







 Dimensions
 300 ∅ x 516 h mm | 11.8 ∅ x 20.3" h

 Weight
 13 kg | 28 lbs

 Fuel
 Bioethanol

Autonomy 3 hrs




### Cosmo



Cosmo Tabletop is inspired on the energy emanated by the sun.







 
 Dimensions
 448 Ø x 160 h mm | 17.6 Ø x 6.3" h

 Weight
 7,5 kg | 16.5 lbs

 Fuel
 Bioethanol
 Autonomy 3 hrs



# Oblique Single



Unleash your creativity with the Oblique Single Tabletop version.







Dimensions 310 w x 140 d x 182 h mm | 12.2 w x 5.5 d x 7.2 h Weight 3,5 kg | 7.7 lbs

Weight 3,5 kg | 7.7
Fuel Bioethanol
Autonomy 3 hrs



### Kivo



A'Design Award Winner, the Kivo tabletop fits perfectly into any sophisticated environment. Its name mirrors its geometry, imposing itself as a point of reference in its decoration.









142

Dimensions 142 w x 160 d x 130 h mm | 5.6 w x 6.3 d x 5.1 h Weight 3 kg | 6 lbs

Weight 3 kg | 6 lbs Fuel Bioethanol Autonomy 3 hrs



# Alquimia



Geometrically designed, Alquimia Tabletop can be enjoyed in the same way from every angle. With a bold design, glorifies its flames searching perfection, it glorifies looking for the perfect formula to turn anything into gold.









155

Dimensions 155 w x 155 d x 135 h mm | 6.1 w x 6.1 d x 5.3 h Weight 2 kg | 4 lbs

Weight 2 kg | 4 lk
Fuel Bioethand
Autonomy 3 hrs





### Stravaganza



Extravagance takes the form of a fire pit transforming pleasure, intensity and freedom into a true lifestyle. The various types of fuel that can be chosen make the Stravaganza a good choice for any space you want to highlight.



486






Dimensions 1678  $\varnothing$  x 486 h mm | 66.1  $\varnothing$  x 19.1" h Combustion zone 654  $\varnothing$  mm | 25.7  $\varnothing$ "

**Weight** 222 kg | 489.4 lbs


Combustion Zone Firewood | Bioethanol | Gas



#### Cosmo 13

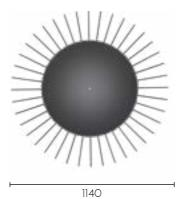


The star king descends to earth in this fire pit translated in multiplicity of concentric rays.





330



Dimensions 1140 ∅ x 330 h mm | 44.9 ∅ x 13.9" h Combustion zone 702 ∅ mm | 27.6 ∅"

Weight 220 kg | 485 lbs Combustion Zone Firewood



### Zarzuela



With round shapes, Zarzuela invites to sing and dance around it letting inspiration flow freely.







Dimensions 1500 Ø x 460 h mm | 59.1 Ø x 18.1" h

Combustion zone 654 Ø mm | 25.7 Ø"

Weight 600 kg | 1322.8 lbs

Combustion Zone Firewood | Bioethanol | Gas





#### Circus




Life lived in full in its maximum exponent of colour and joy.









**Dimensions** 1510 Ø x 400 h mm | 59.4 Ø x 15.7" h Combustion zone 654 Ø mm | 25.7 Ø"

Weight 150 kg | 330.7 lbs

Combustion Zone Firewood | Bioethanol | Gas





# Operetta



Happiness is made of small moments that lift us to another dimension.









Dimensions 1066 Ø x 419 h mm | 42 Ø x 16.5" h Combustion zone 654 Ø mm | 25.7 Ø"

**Weight** 52 kg | 114.6 lbs

Combustion Zone Firewood | Bioethanol | Gas



#### Vaudeville



With its futuristic robust and unique look, it is the spotlight wherever it is placed.









Dimensions 2000 Ø x 460 h mm | 78.7 Ø x 18.1" h

Combustion zone 654 Ø mm | 25.7 Ø"

**Weight** 180 kg | 396 lbs

Combustion Zone Firewood | Bioethanol | Gas



#### Mime



With a bold design, this is another GlammFire's fire pit that glows with its own light wherever it is.



308





Dimensions 1492 Ø x 308 h mm | 58.7 Ø x 12.1" h

Combustion zone 654 Ø mm | 25.7 Ø"

**Weight** 210 kg | 463 lbs

Combustion Zone Firewood | Bioethanol | Gas



### Solace



Solace offers a high quality wood fire pit to elevate the ambiance of your favourite outdoor space. This wood burning fire pit is perfect to create a beautiful campfire-











**Dimensions** 1050 Ø x 550 h mm | 41.3 Ø x 21.7" h

Weight 120 kg | 264.6 lbs Combustion Zone Firewood



### Otello



An attractive addition to your terrace or garden. Otello is a simple, elegantly shaped outdoor fire pit designed to create in the center of your lounging area a focal spot for people to gather and relax, regardless of the season.









Dimensions  $1055 \varnothing \times 420 \text{ h mm} \mid 41.5 \varnothing \times 16.5 \text{" h}$ Combustion zone 654 Ø mm | 25.7 Ø"

120 kg | 264.5 lbs Weight

Combustion Zone Gas Propane | Butane | Natural

5-20 kW



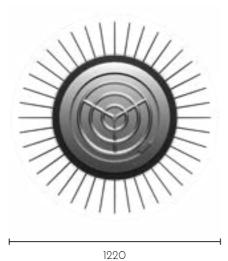
#### Cosmo Gas



The star king descends to earth in this fire pit translated in multiplicity of concentric rays.







Dimensions 1220  $\varnothing$  x 345 h mm | 48  $\varnothing$  x 13.6" h Combustion zone 654  $\varnothing$  mm | 25.7  $\varnothing$ "

Weight

Weight 169 kg | 372.6 lbs Combustion Zone Gas Propane | Butane | Natural


5-20 kW Power




## Tuli



Inspired by nature in its purest state. Tuli distinguishes itself by its imposing posture and strong ego, where the elegance and accuracy of its lines stand out strongly. Its solidity and deep look allow it to engage in different environments focusing more on the exterior.







 Dimensions
 900 Ø x 1324-1354 h mm | 35.4 Ø x 52.1-57.6" h

 Weight
 Bioethanol 240 kg | 529.1 lbs

 Gas 246 kg | 542.3 lbs

Bioethanol | Gas Burner



# Alba Crea7ion EVORound



Alba is the purest line of GlammFire's fire pits, its round shapes symbolise the natural and easy way of life. Transform your garden with this glorious piece!











Crea7ionEVOPlus Fire Round Burner

2-4 kW Power Autonomy 15-25 hrs



#### Alba Gas



Alba represents GlammFire unique bonds with nature and technology. An elegant and sparkling piece sculpted from raw material and shaped by the hand of expert craftsmanship.

#### Alba Small Gas







#### Alba Gas





**Dimensions** Alba Small 760  $\varnothing$  x 400 h mm | 29.9  $\varnothing$  x 15.7" h

**Alba** 830 Ø x 500 h mm | 32.7 Ø x 19.7" h

Weight Alba Small 50 kg | 110.2 lbs
Alba 65 kg | 143.3 lbs
Combustion Zone AISI 316 stainless steel

3,2-14,2 kW

Fuel Propane gas | Butane gas | Natural gas



#### Alba Firewood



The fusion between Alba's simplicity and innovation creates the sense of harmony and positivity carried by white quartz and the comfort created by GlammFire's dancing flames. Let yourself be enchanted by the unique spectacle of colours that comes from the combination of quartz and fire.

#### Alba Small















Dimensions Alba Small Firewood 760 Ø x 420 h mm |

29.9 Ø x 16.5" h

**Alba** 830 ∅ x 540 h mm | 32.7 ∅ x 21.3″ h

**Alba Small Firewood** 45 kg | 99.2 lbs **Alba** 60 kg | 132.3 lbs

Weight

Burner

Fuel

Burner | | Quartz Glass Alba Small Bioethanol | Firewood or charcoal

**Alba** Firewood or charcoal



### Flut



Designed to elevate the scenic waterways, Flut projects itself through the beauty and peculiarity of its lines. With inspiration from the sophisticated and stunning water lilies, this model finds in inside/outside pools and ponds its ideal habitat.







 $\begin{array}{ll} \textbf{Dimensions} & 404 \varnothing \times 829 \text{ h mm} \mid 15,9 \varnothing \times 32,6 \text{" h} \\ \textbf{Weight} & 12 \text{ kg} \mid 26.5 \text{ lbs} \end{array}$ 

 Weight
 12 kg | 26

 Burner
 Burner I

 Power
 2,7 kW

 Autonomy
 4-6 hrs




#### Lira



Inspired by the secularity of ancient coins, Lira is a model with a strong aesthetic component. Compact and extremely versatile, this model is designed to embellish the magic of your space.







 
 Dimensions
 705 Ø x 760 h mm | 27.8 Ø x 29.9" h

 Weight
 52 kg | 114.6 lbs

 Burner
 Burner l
 2,7 kW Power Autonomy 4-6 hrs



#### Alba Grill



Impressive in beauty and function, Alba Grill was designed to help you to do the best outdoor cooking of your life.





Dimensions 890  $\varnothing$  x 1030 h mm | 35  $\varnothing$  x 40.6" h Grill 390  $\varnothing$  mm | 15.4"  $\varnothing$ 

Weight 130 kg | 286.6 lbs

Burner Quartz glass

Combustion Zone Firewood



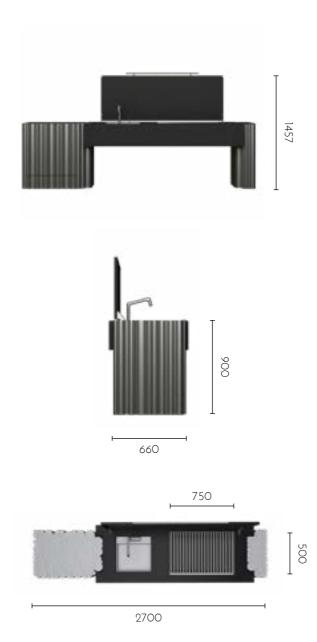


#### La Bohème



The boldness of a barbecue with elegance enhanced by the black colour. A model with charcoal or gas grill and with an oven that allows cooking all kinds of outdoor meals, appealing to family life. A real show inside and outside.





**Dimensions** 2700 w x 660 d x 1457 h mm 106.3 w x 26 d x 57.4" h Weight

400-500 kg | 881.8-1102.3 lbs Combustion Zone Firewood | Gas | Oven





#### Intermezzo



In full symbiosis with Nature, Intermezzo is a break in everyday's routine, an invitation to taste life. This barbecue includes an adjustable grill and allows a closing design in the front side.









 Dimensions
 815 ∅ x 2067 h mm | 32.1 ∅ x 81.4" h

 Grill 662 ∅ mm | 26.1 ∅"

 Weight
 354 kg | 780.4 lbs

 Combustion
 Zone
 Firewood





# Hyperion




Romance becomes even cosier with the Hyperions, bringing with it a new source of inspiration. Feasible to your dreams and wishes.









 Dimensions
 700 Ø x 2150 h mm | 27.6 Ø x 84.6" h

 Weight
 74-90 kg | 163-198.4 lbs

 Power
 Max. 12 kW

Fuel Propane gas / Butane gas Consumption Propane - Max. 820 g/h | Butane - Max. 870 g/h







## Selene



Selene brings good times outdoors under the moonlight.









 Dimensions
 550 Ø x 1625 h mm | 21.7 Ø x 64" h

 Weight
 65 kg | 143.3 lbs

 Fuel
 Gas | Bioethanol



# Gas Combustion 🔊 🗎 Zone · Round

A safe automatic round gas burner that can be inserted into a versatility of places. It can be adapted to the most different environments and pieces. Beautiful flames anywhere, anytime.








 $\textbf{Dimensions} \quad 654 \ \varnothing \ x \ 276 \ h \ mm \mid 25.7 \ \varnothing \ x \ 10.9 \ h$ 

Weight 29,4 kg | 64 lbs Combustion Zone Gas

Fuel Propane gas | Butane gas | Natural gas

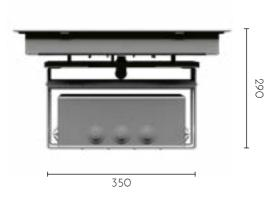
Power 5-20 kW

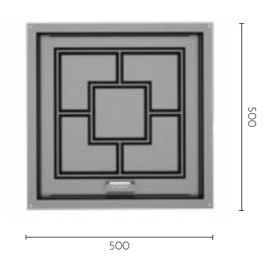


# Gas Combustion 🔊 🗎 Zone · Square

The balance between beauty and autonomy exists in a square shape. The system creates a truly heartwarming flame that makes anyone fall in love for it.








**Dimensions** 500 w x 500 d x 290 h mm |

19.7 w x 19.7 d x 11.4" h

Weight 21,4 kg | 47 lbs
Combustion Zone Gas

Fuel Propane gas | Butane gas | Natural gas

Power 12-28,8 kW



# Gas Combustion ®® Zone · Rectangular

Made from the most resistant materials to the exterior atmospheric conditions, the rectangular gas combustion zone has a unique, welcoming and cozy character that embraces all those who give preference to the experiences lived in the outdoor spaces.







1000-3000

**Dimensions** 1000-3000 w x 300 d x 310 h mm |


39.4-118.1 w x 11.8 d x 12.2" h

**Weight** 35 - 90 kg | 77.2-198.4 lbs

Combustion Zone Gas

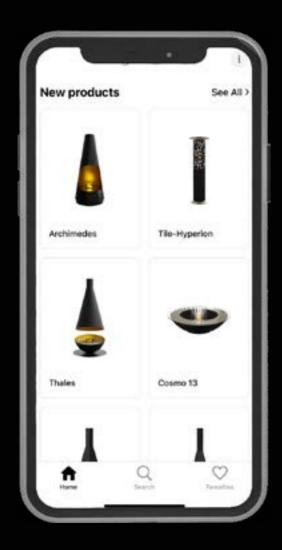
Fuel Propane gas | Butane gas | Natural gas

Power 19-57,6 kW



#### Try our Augmented Reality App

Use Augmented Reality to visualize a fireplace in your interior









All product specifications and data are subject to change without notice and are believed to be accurate as of the date hereof. GlammFire, its affiliates, agents, and employees, and all people acting on its or their behalf (collectively, "GlammFire"), disclaim any and all liability for any errors, inaccuracies or incompleteness contained in any document or in any other disclosure relating to any product. To the maximum extent permitted by applicable law, GlammFire disclaims any and all liability arising out of the application or use of any product. This document does not expand or otherwise modify GlammFire's terms and conditions of purchase, including but not limited to the warranty expressed therein. No license, express or implied, by estoppel or otherwise, to any intellectual property rights is granted by this document or by any conduct of GlammFire. Customers using or selling GlammFire's products not expressly indicated for use in such applications do so entirely at their own risk and agree to fully indemnify GlammFire for any damages arising or resulting from such use or sale. The images are indicative only.

g/ammo fire