

PREMIUM EDITION

REFRACTORIES



SYMBOLS

PRODUCT-SPECIFIC PICTOGRAPHS

RLA, room air dependent

₩ Firewood

S-Thermatik NEO

S-USI

S-ESAM 3.0

S-Kamatik 2

⊚ S-Vei

Energy efficiency class

(L)) Output range (kW)

Straight

Double sided

L-shaped

U-shaped

CONTENT
Introduction
Product overview
Products
Technical data



WHY A
SPARTHERM
PREMIUM
FIREPLACE
INSERT?

BENEFITS



COMBUSTION
TECHNOLOGY
AT THE HIGHEST
QUALITY LEVEL

SOPHISTICATED DESIGN

CUSTOMISED DESIGN

FUNCTION
AND DESIGN
IN PERFECTION

What distinguishes the Premium models?

There is no room for compromises if you want to meet even the most discerning demands. Driven by the desire for perfection, Spartherm has been developing and manufacturing individual fireplace inserts for exceptional fireplace design for over 35 years.

What makes the Premium models from Spartherm so special?

That's simple! They have been developed with a great deal of passion, crafted with craftsmanship and perfected down to the smallest detail.



BENEFITS

- Clear view of the fire without a distracting frame
- Clear, minimalist look
- No annoying handle in view
- View of the fire without reflections
- Low soiling and easy cleaning of the glass
- Smooth-running sliding mechanism for easier refuelling
- Clean burning and visually imposing fire bed
- Space-saving installation of the fireplace system



LIVING STYLES – INDIVIDUALITY WITHIN YOUR OWN FOUR WALLS

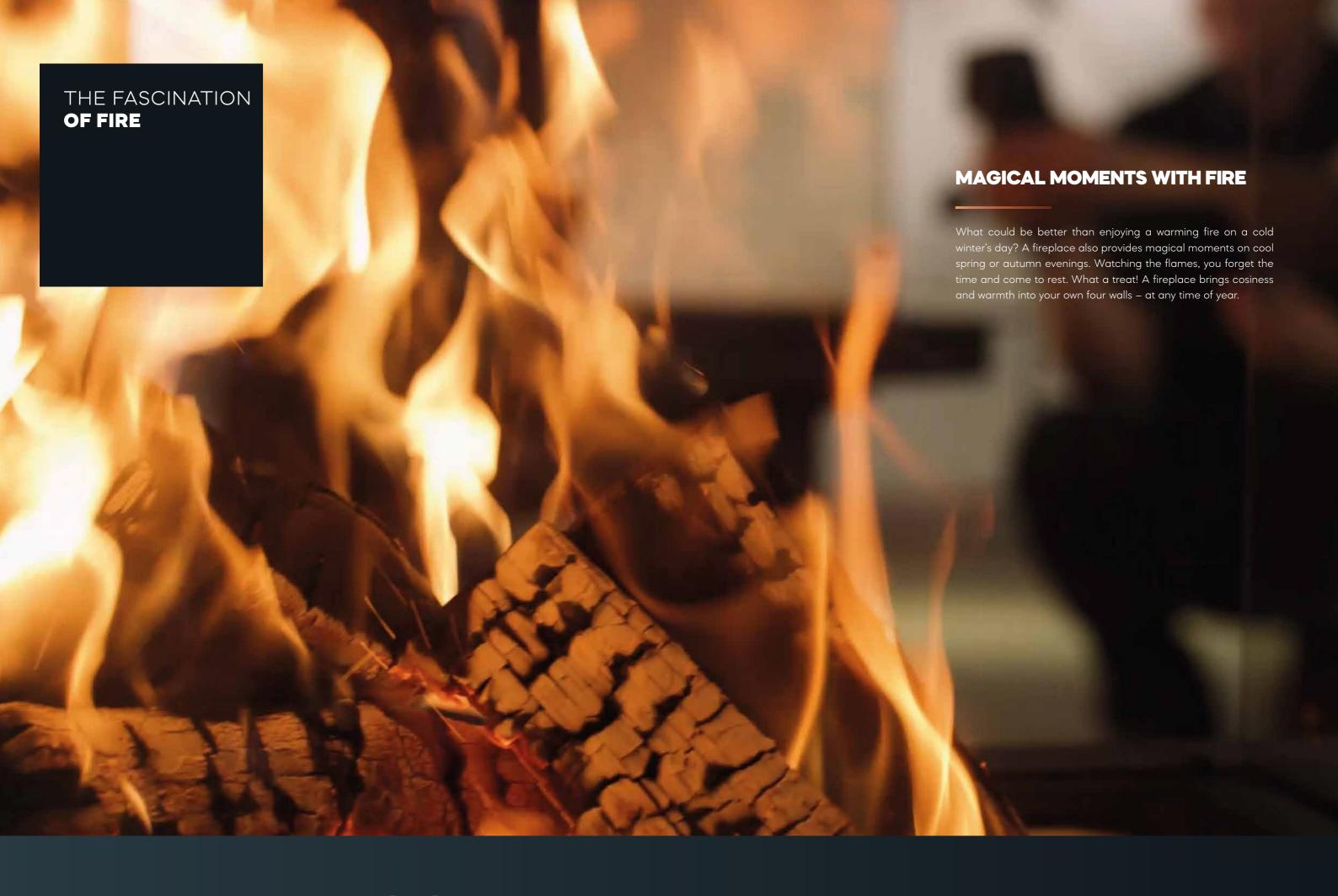
Whether classically elegant or minimalist and reduced: Fireplaces that focus on timeless design in high quality are in vogue. No wonder: If you limit yourself to the essentials in your own four walls and focus on a few, but selected objects, order and peace will return. This provides relaxation and helps make things slow down. Stylish design classics suit this living trend well; they are durable and thus sustainable by nature. Like the fireplace inserts from the exclusive Premium Edition from Spartherm.




LIVING STYLES



The new furniture is here, but is it still missing that certain something? Without a dash of warmth and naturalness, many interiors seem cool and impersonal. It's the little things that create atmosphere in the interior and set special accents: High-quality materials such as wood or leather. Exquisite fabrics, cushions and plaids. Pictures and books. Lovely colours that create a sense of well-being. But nothing gives the interior such exclusivity and cosiness as a fireplace. When it comes to designing a sophisticated fireplace, the fireplace inserts from the Premium Edition by Spartherm offer an almost inexhaustible variety of creative possibilities. So that the individual fireplace of your dreams, matching your home design, becomes reality.



PREMIUM EDITION



Big fire experience - small effect.

Variant:

Premium V-1V-87h

L-shaped

An optimal solution for L-shaped use.

Variants:

Premium V-2L-55h

Premium V-2R-55h

Premium V-2L-68h

Premium V-2R-68h

Premium V-2L-80h

Premium V-2R-80h

Page 18 - 19

Page 20 - 23

Page 26 - 27

Double sided

The fireplace with a view.

Premium V-FD-87h

Variant:

U-shaped

Highlight: Spacious fireplaces.

Variants:

Premium A-U-50h

Premium A-U-70h

Premium A-3RL-60h

Premium A-3RL-80h

Page 28 - 35

A WORLD APART. **STUNNING DESIGN MEETS** SMART TECHNOLOGY.





_

PREMIUM

Wide-format fireplace

A straight-lined, clean design for perfect integration into spacious architecture. The large-format, polished ceramic glass ensures an unobstructed view of the fire. The Premium V-1V-87h model is a top-class fireplace insert for room concepts in which the fire can unfold its full presence.

SMART FIREPLACE ASSISTANCE FUNCTIONS



S-Thermatik NEO (combustion control)



S-USI II (underpressure control)



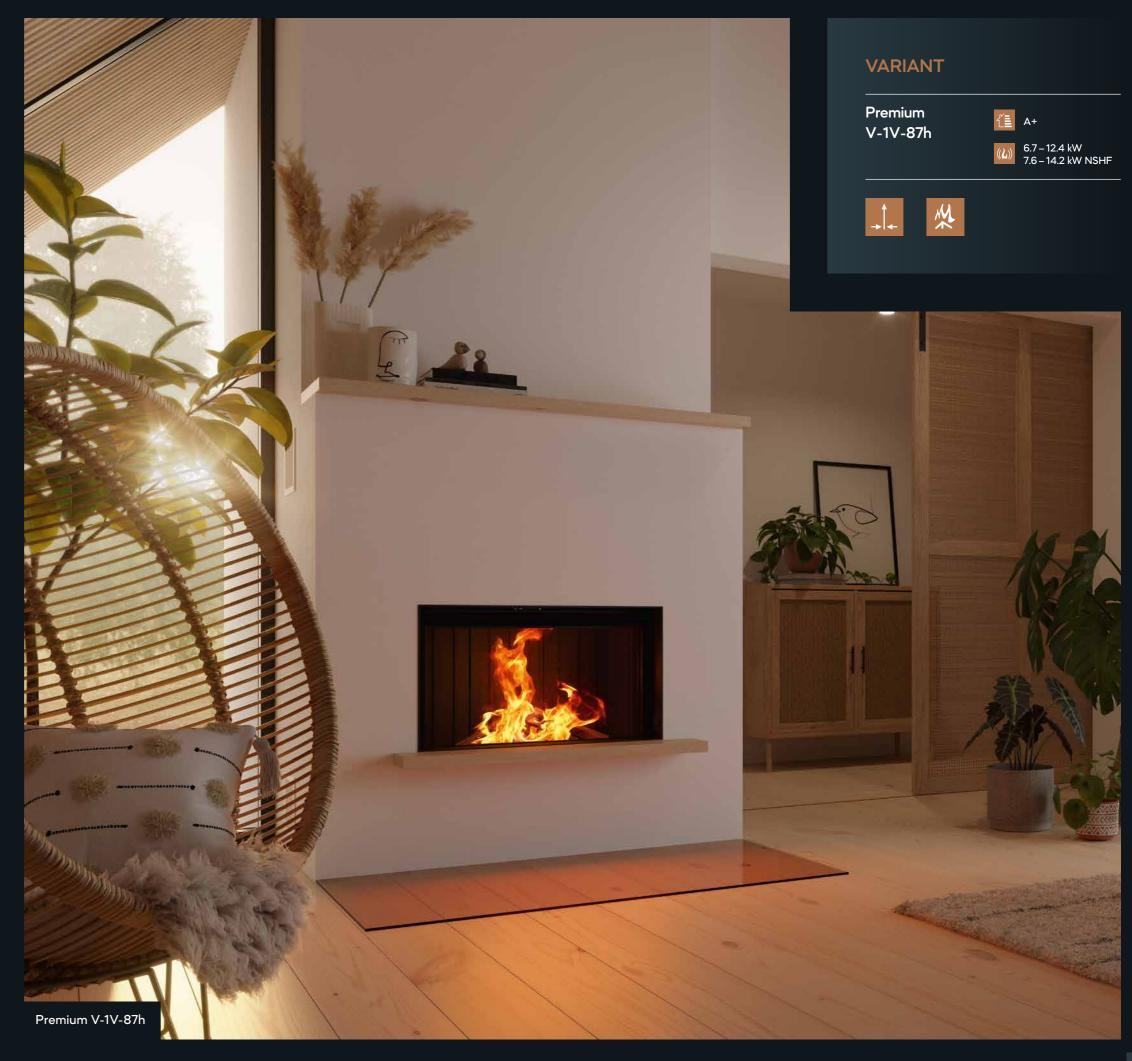
S-ESAM 3.0 (automatic sliding door)

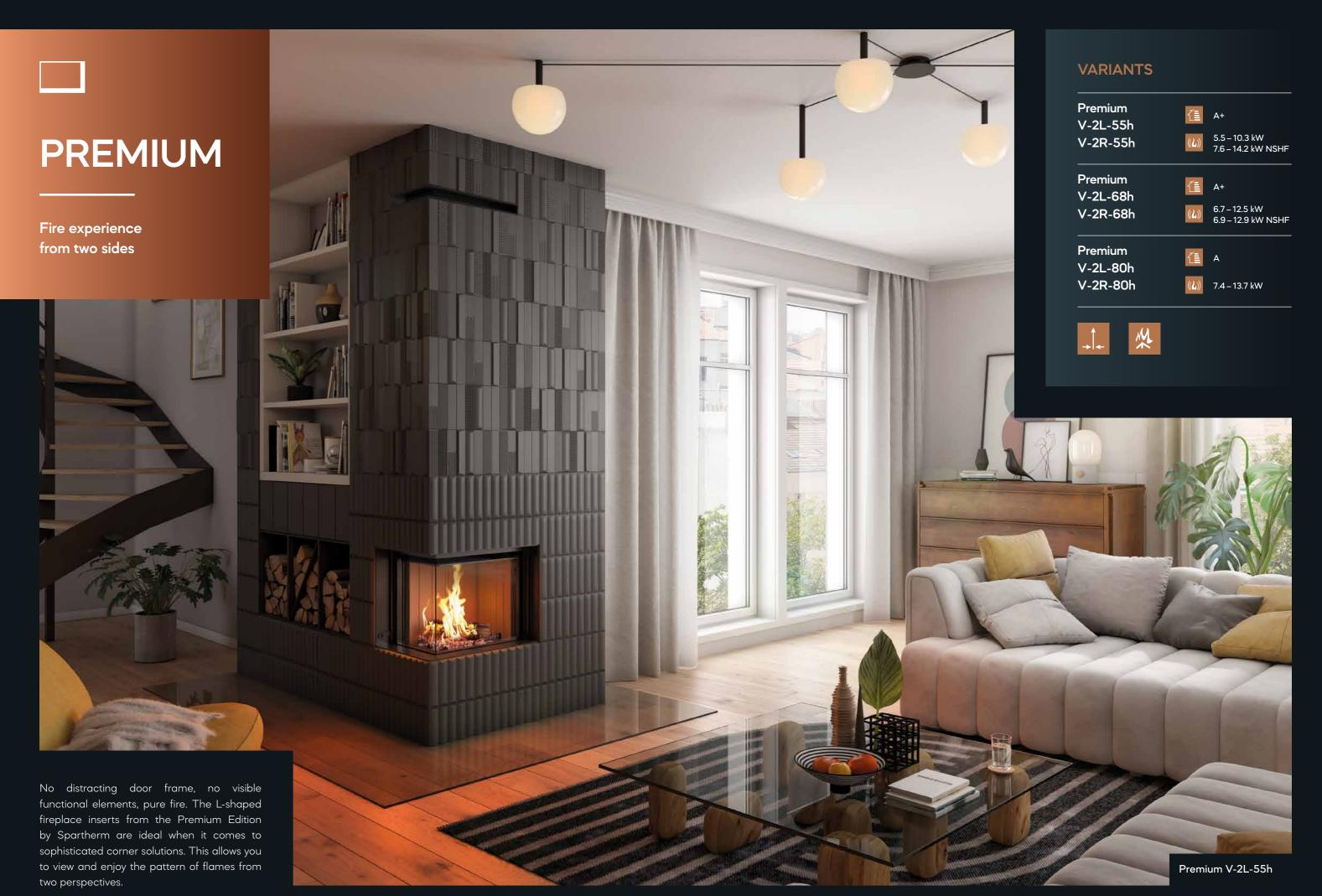


S-Kamatik 2 (chimney draft control)



S-Vent (convection air support)





PREMIUM

Fire experience from two sides

No matter the room situation, this exclusive corner solution presents a perfect view of the fire, letting it unfold in the imposing width of a 68 cm front. Every Premium fireplace insert can be equipped with smart fireplace assistance functions as desired.





SMART FIREPLACE ASSISTANCE FUNCTIONS



S-Thermatik NEO (combustion control)



S-USI II (underpressure control)



S-ESAM 3.0 (automatic sliding door)



S-Kamatik 2 (chimney draft control)



S-Vent (convection air support)



PREMIUM

Fire experience from two sides



With the Premium model above the corner, a direct view from two perspectives into the beautiful pattern of the flames is always possible. Pure fire: with this premium fireplace insert, which is allowed to unfold in luxurious width with a front of 80 cm, the door mechanism enables the logs to be reloaded conveniently.





PREMIUM

A deep and double-sided fireplace

Refined: With the double-sided version, Spartherm has created a fireplace insert that can be recessed into room dividers or partition walls. The fireplace thus becomes the focal point of the living room. An ideal solution when it comes to integrating a fireplace system into an open-plan room concept. The large-format glass of the Premium V-FD-87h fireplace insert offers an unobstructed view of the fire from all sides.

VARIANT

Premium V-FD-87h



(**仏**) 7.4 – 13.8 kW 7.8 – 14.4 kW NSHF





SMART FIREPLACE ASSISTANCE FUNCTIONS



S-Thermatik NEO (combustion control)



S-USI II (underpressure control)



S-ESAM 3.0 (automatic sliding door)





SMART FIREPLACE ASSISTANCE FUNCTIONS

S-Thermatik NEO (combustion control)

S-USI II (underpressure control)

S-ESAM 3.0 (automatic sliding door)

S-Kamatik 2 (chimney draft control)

The unusual U-shape of the Premium models creates completely new viewing angles and literally lets the fire enter the room. The glasses are almost invisible. This opens the view for the essential: the fascinating pattern of the flames.

VARIANTS

Premium A-U-50h

△ A+

(**仏**) 6.5 – 12.1 kW

Premium A-U-70h

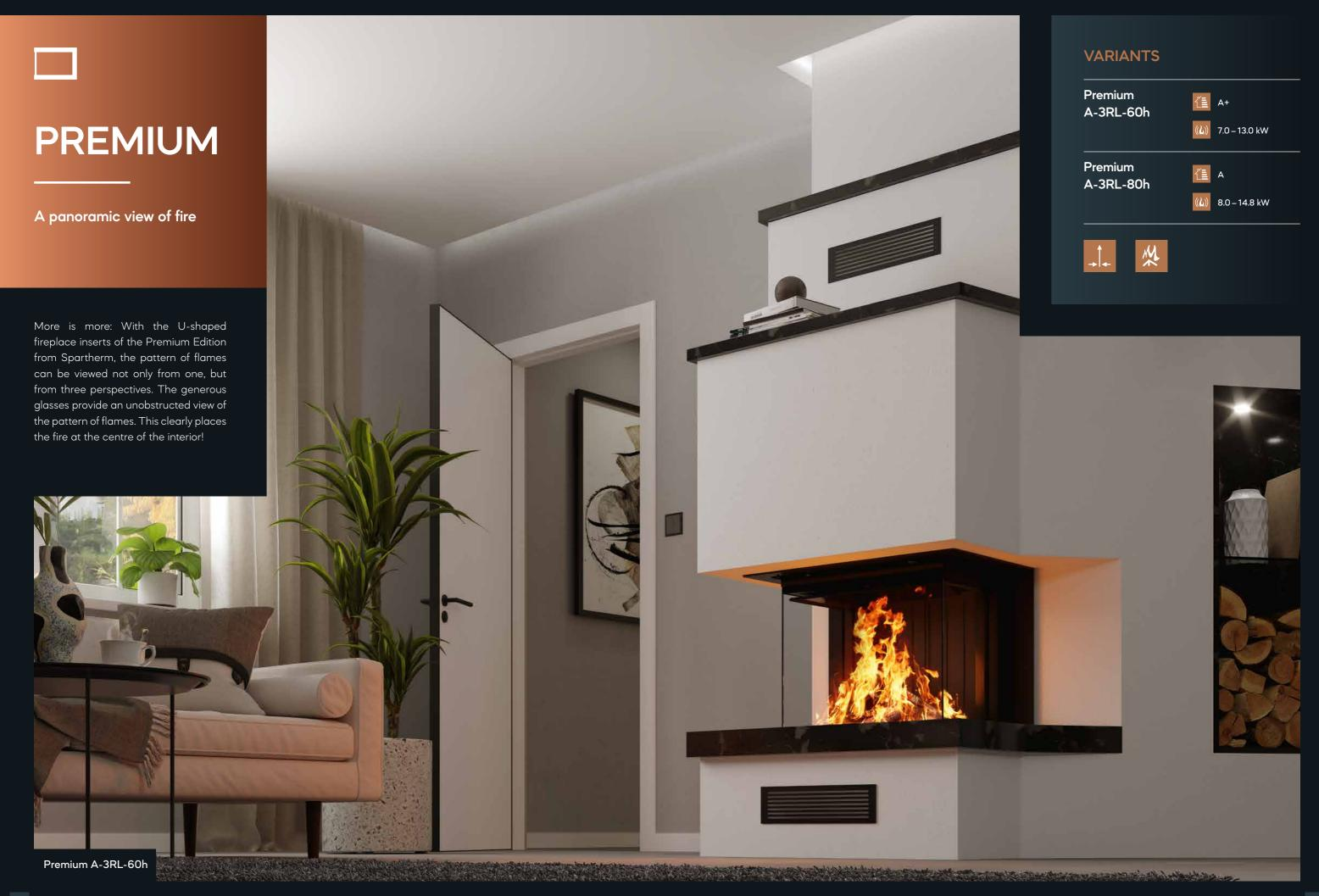


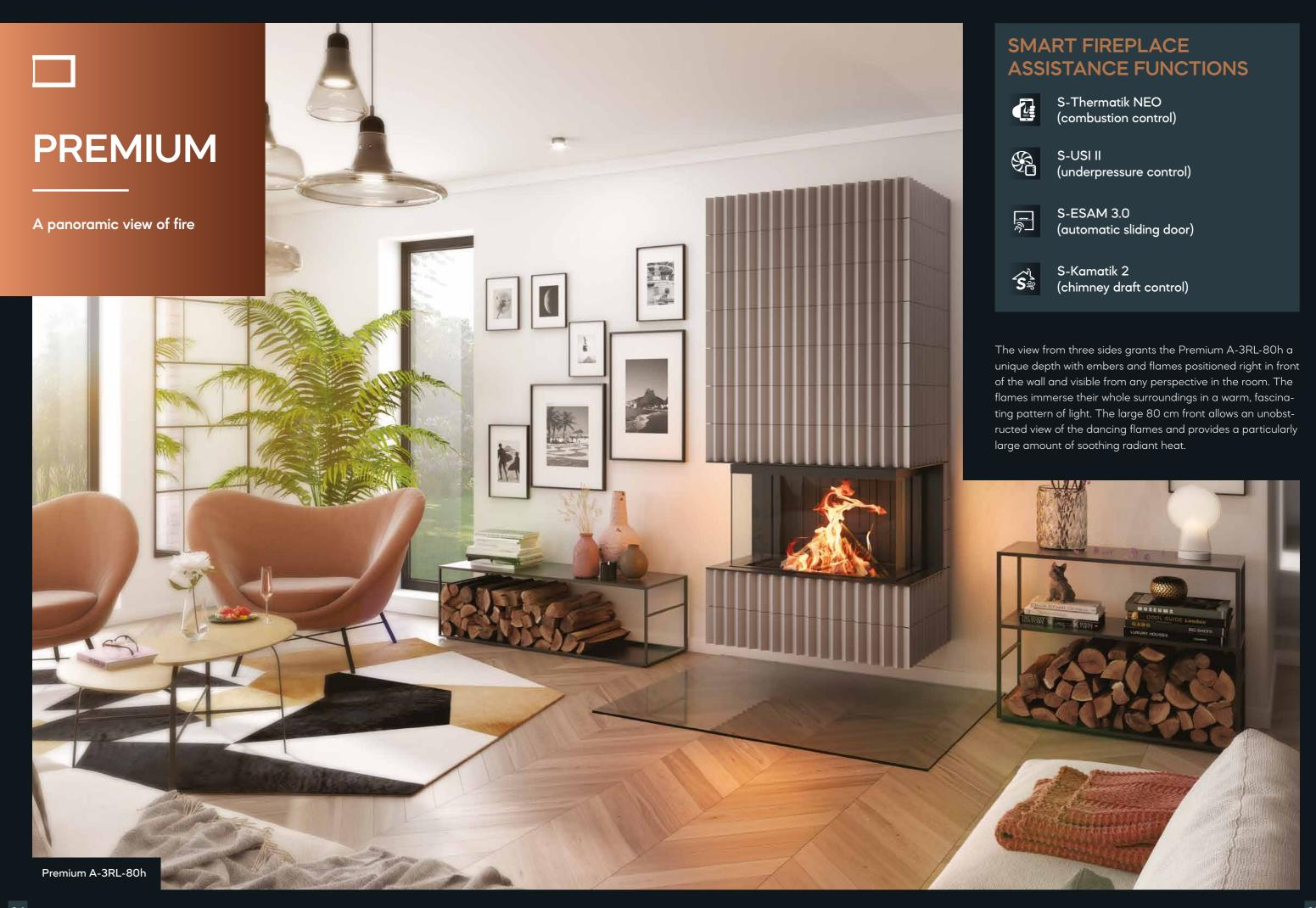












PRODUCT OVERVIEW PREMIUM EDITION

Straight



Premium V-1V-87h

Double sided



L-shaped



Premium V-2L-55h



Premium V-2R-55h



Premium V-2L-68h



Premium V-2R-68h



Premium V-2L-80h



Premium V-2R-80h



36



Premium A-U-50h



Premium A-U-70h





TECHNICAL DATA

Premium Edition				Premium V-1V-87h	Premium V-FD-87h	Premium V-2L-55h / V-2R-55h	Premium V-2L-68h / V-2R-68h	Premium V-2L-80h / V-2R-80h	Premium A-U-50h	Premium A-U-70h	Premium A-3RL-60h	Premium A-3RL-80h
Dimensions	Door dimension height mm		489	489 489	489	489	489	489	489	489	489	
	Door dimension width mm		876	877 877	564	694	817	515	515	612	822	
	Door dimension depth mm		-	-	417	417	417	534	735	383	418	
	Flue gas connection Ø mm			200 250	200	180 200	200 250	200 250	200 250	200 250	200 250	200 250
Operating performance	Standard	Energy efficiency class		A+	A+	Α+	Α+	А	Α+	Α+	Α+	А
		Nominal heat output	kW	9.5	10.6	7.9	9.6	10.5	9.3	11.4	10.0	11.4
		Output range	kW	6.7 – 12.4	7.4 – 13.8	5.5 – 10.3	6.7 – 12.5	7.4 – 13.7	6.5 – 12.1	8.0 – 14.8	7.0 – 13.0	8.0 - 14.8
		Efficiency	%	> 80	> 80	85	> 80	80	> 80	> 80	> 80	80
		Energy efficiency class		A+	A+	Α+	A+	-	-	-	-	-
	with NSHF	Nominal heat output	kW	10.9	11.1	10.9	9.9	-	-	-	-	-
		Output range	kW	7.6 – 14.2	7.8 – 14.4	7.6 – 14.2	6.9 – 12.9	-	-	-	-	-
		Efficiency	%	> 85	> 85	> 85	> 85	-	-	-	-	-
Tests	Level 2 BlmSchV. 2010		√	√	✓	✓	√	✓	V	√	✓	
	15a B-VG		√	√	√	✓	√	√	✓	√	✓	
	Ecodesign 2022		√	V	✓	✓	√	√	V	√	√	
	Operation with open combustion chamber door		-	-	-		-		-	-		
ojul	Weight (approx.) kg		350	297	265	310	350	235	357	279	337	
	Door function		Elevating	Elevating	Elevating	Elevating	Elevating	Elevating	Elevating	Elevating	Elevating	
	Glazing		Single	Double	Single	Single	Single	Single	Single	Single	Single	





SPECIALIST DEALER

- f www.facebook.com/spartherm
- www.instagram.com/spartherm
- www.youtube.com/sparthermgermany

www.spartherm.com